
Celebrating Women & Girls

HERSHEY'S SHE Candy Bar Sleeve



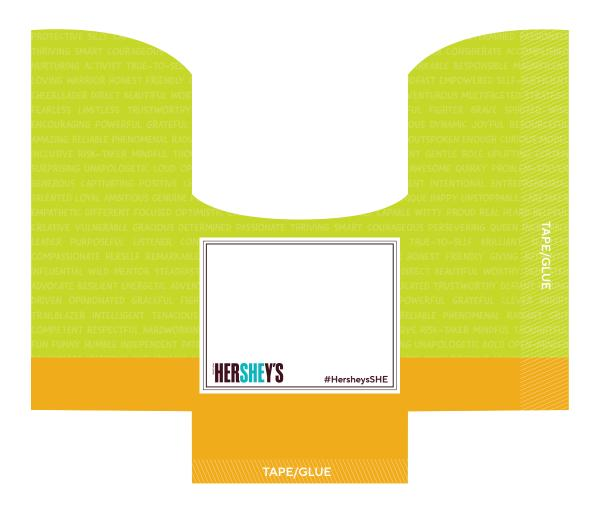
INSTRUCTIONS

- 1. Cut out sleeve template with utility knife or scissors.
- 2. Apply tape or glue along the indicated hatch line areas.
- 3. Wrap around your HERSHEY'S Bar and secure shut.
- 4. Personalize your sleeve with a thoughful message to a woman or girl you care about.



Celebrating Women & Girls

HERSHEY'S SHE Candy Bar Sleeve



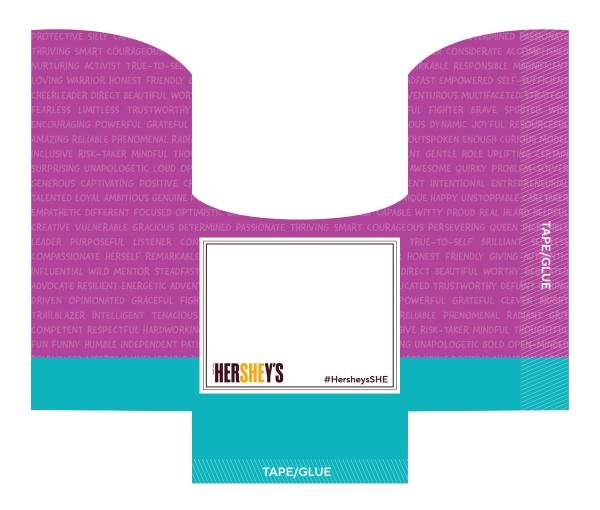
INSTRUCTIONS

- 1. Cut out sleeve template with utility knife or scissors.
- 2. Apply tape or glue along the indicated hatch line areas.
- 3. Wrap around your HERSHEY'S Bar and secure shut.
- 4. Personalize your sleeve with a thoughful message to a woman or girl you care about.



Celebrating Women & Girls

HERSHEY'S SHE Candy Bar Sleeve



INSTRUCTIONS

- 1. Cut out sleeve template with utility knife or scissors.
- 2. Apply tape or glue along the indicated hatch line areas.
- 3. Wrap around your HERSHEY'S Bar and secure shut.
- 4. Personalize your sleeve with a thoughful message to a woman or girl you care about.

